

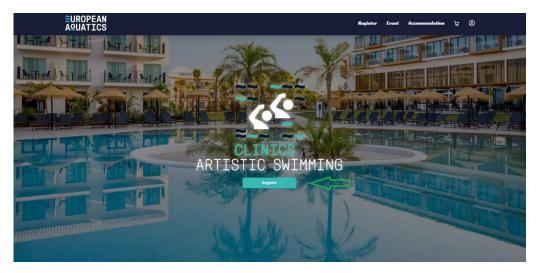
Clinics User manual



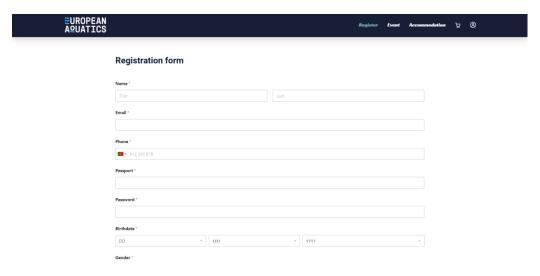


Registration form:

—In the top of the page, you need to click "REGISTER" to access the registration form.



All fields must be filled in MANDATORY as stated. *

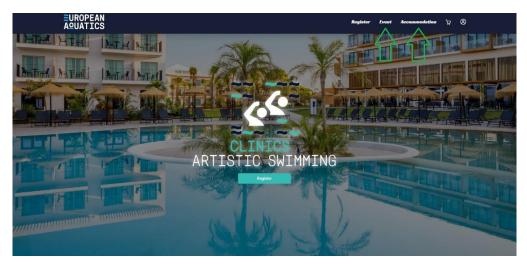


If all is correct you will see a submitted message in the end.

It will be automatically logged in after the registration but you need to save the password for future log ins. (Click on upper menu profile icon to log in).

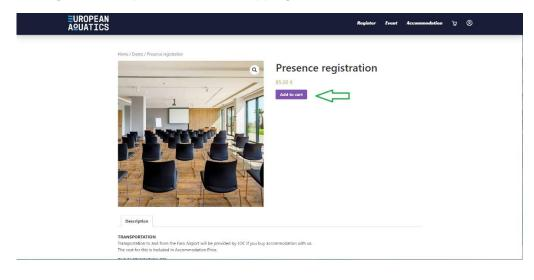
Choose the event and accommodation:

—In the upper menu you may see the available events, as well as, the accommodation.



Adding event to cart:

After choosing the event, please add it to shopping cart.

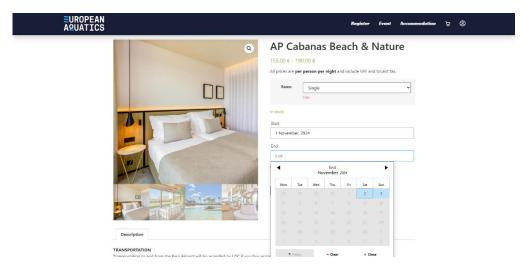




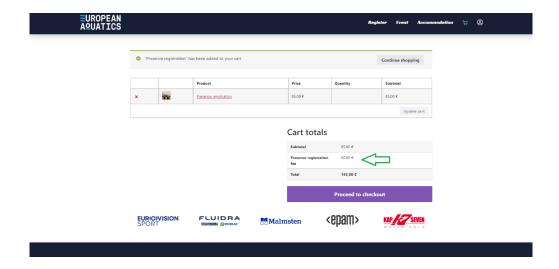


Adding accommodation to cart:

—In accommodation, you need to choose the room type, check in and check out date.



All the discounts will be calculated and presented in the cart before payment.







Checkout:

Click on checkout and you will receive all the information you need for payment

